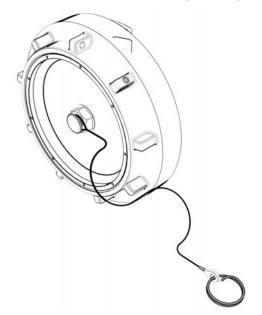


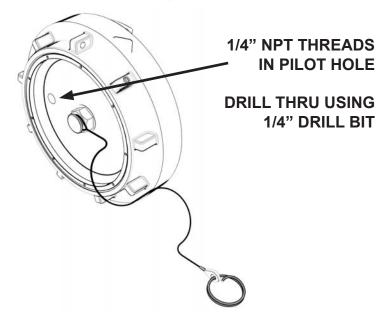
Product Bulletin

New 1/4"-18 NPT Port on 6" Storz Cap (A01SX)

A Design Change Has Been Made To The 6" Storz Cap.



Previous



Current

EASILY ADD

(Must drill through port)

INSTALLATION PROCEDURE

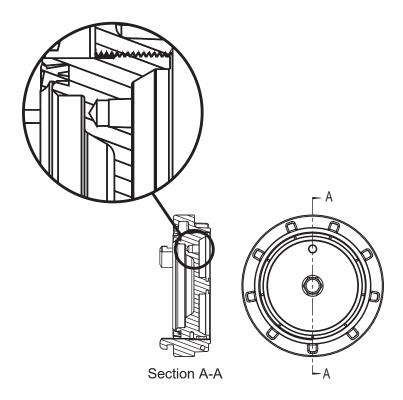
- 1) DRILL a 1/4" hole through the port wall.
- 2) Install drain valve or pressure gage using thread-sealant.
- 3) A 1/4" NPT pipe extension is needed for rear-mount pressure gages 1.5" and larger.

Pressure Guage

Drain Valve







TASK FORCE TIPS LLC MADE IN USA • tft.com 3701 Innovation Way, Valparaiso, IN 46383-9327 USA 800-348-2686 • 219-462-6161 • Fax 219-464-7155